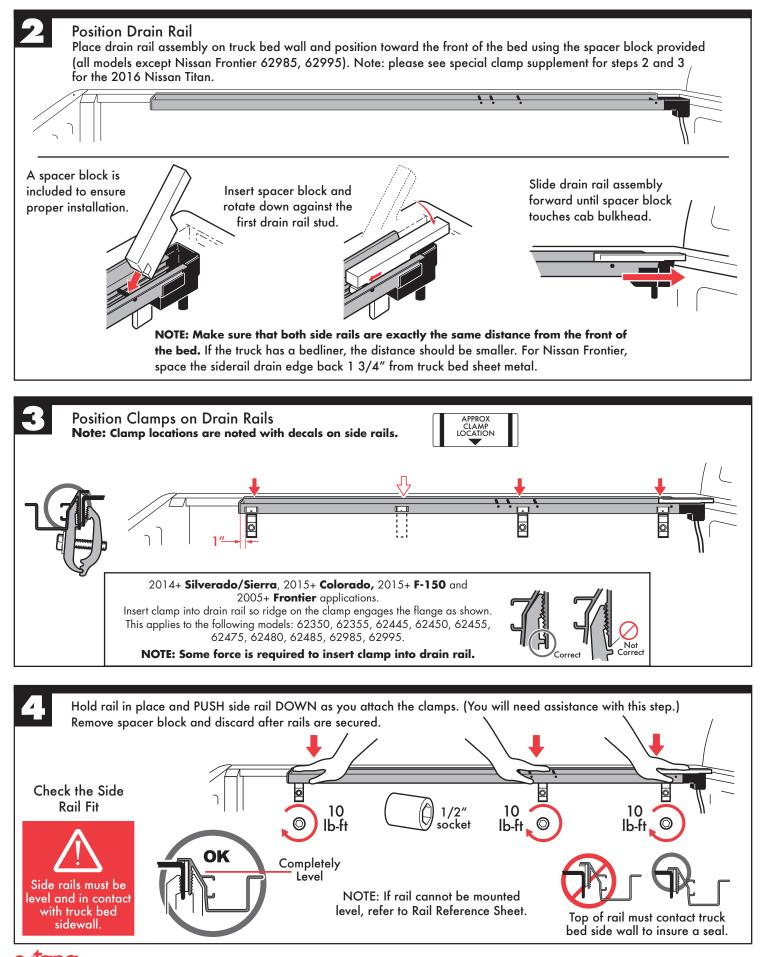
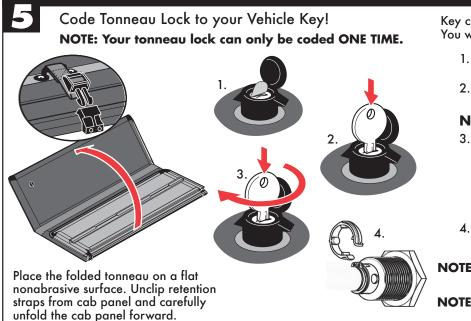


Ann Arbor, MI 48108 734 677-0444, Fax: 734 677-8409

Item No. 62000-30-1606 RH ©Extang Corp., 2016 Printed in U.S.A.



Extang Corporation, 5400 S. State Road, Ann Arbor, MI 48108, 734 677-0444, Fax: 734 677-8409



Key code your lock cylinder per these instructions. You will need your vehicle key to complete this step.

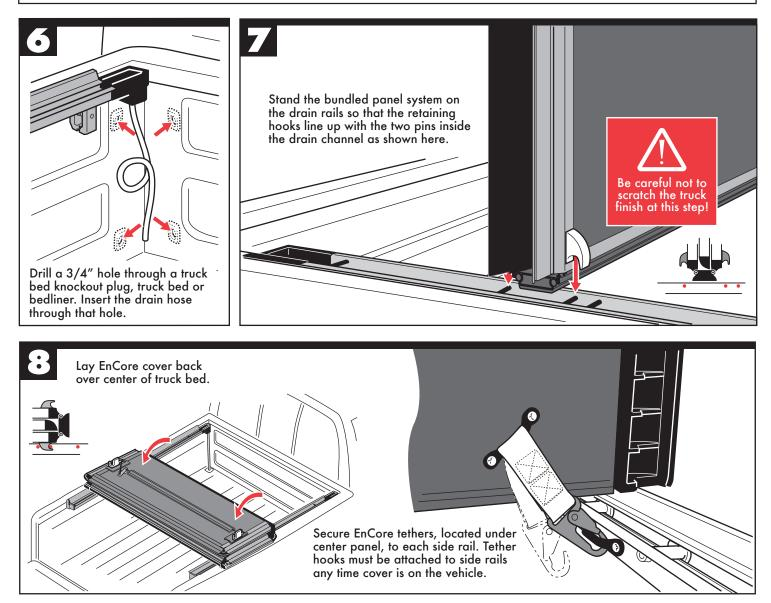
- 1. Remove protective label, and remove vehicle key from keychain.
- 2. Fully insert the key into the lock cylinder before starting to rotate key.

#### NOTE: Do not pull left/right on key.

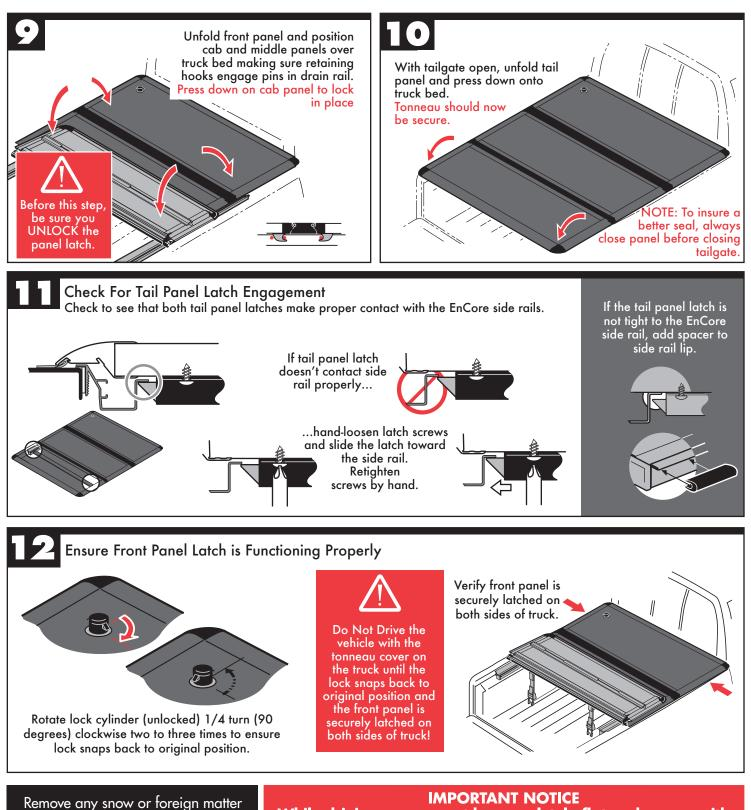
- 3. While maintaining FULL key insertion, rotate key clockwise until it hits a stop point (approximately 3/4 of a turn). Lock/Unlock coded key five times to ensure lock coding is set. Remove key and close lock. Cylinder is now fully coded and ready for everyday use with two key out positions.
- Remove yellow plastic clip from bottom of lock cylinder and discard – if equipped.

# NOTE: If the vehicle key is changed the lock cylinder will need to be replaced.

NOTE: Do NOT use emergency key located in key fob to program codeable lock



extang Corporation, 5400 S. State Road, Ann Arbor, MI 48108, 734 677-0444, Fax: 734 677-8409



While driving, cover must be completely flat and secure with all four latches in the closed position or completely folded up (all panels) and secured at the cab. DO NOT DRIVE with cover in partially opened position.

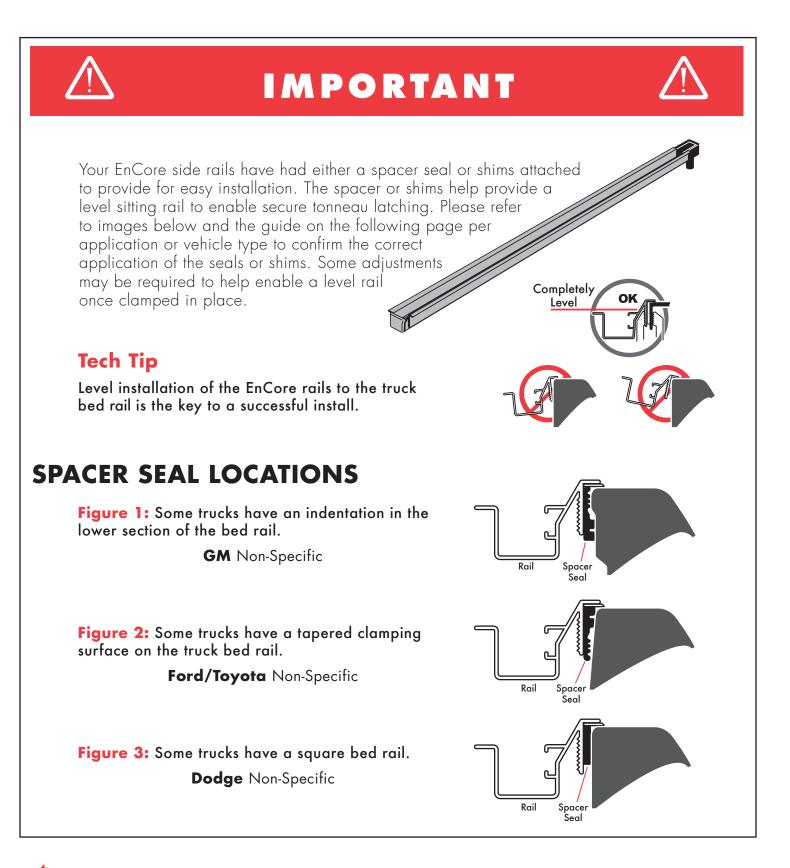
SECURE THE FOLDED ENCORE COVER TO FRONT OF CAB WITH BOTH CAB BUCKLES. DOUBLE CHECK TO BE SURE BUCKLES ARE SECURELY FASTENED. ALSO SECURE TETHERS LOCATED ON THE CENTER PANEL TO EACH SIDE RAIL. VEHICLE MAY BE DRIVEN WITH THE COVER IN THIS SECURE, FOLDED POSITION.

before folding cover.



# **Rail Reference Sheet**

Spacer Seal and Shim Placement

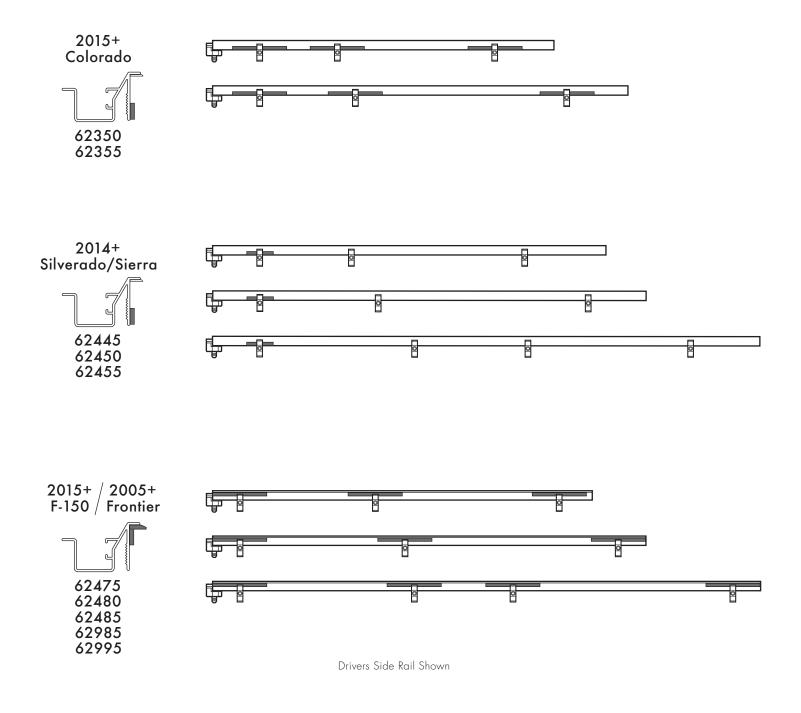




# **Rail Reference Sheet**

Spacer Seal and Shim Placement

# SHIM LOCATIONS



# IMPORTANT! EnCore Tonneau Cover – Safe Operation and Use

## **Tonneau Cover Positions While Operating Vehicle**

Prior to vehicle operation, tonneau cover MUST be properly secured.

## **CLOSED POSITION**

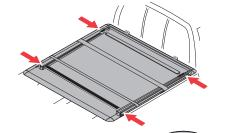
- Front panel must be closed and FULLY LATCHED to tonneau side rail. Center and rear panel must be flat and rear latches engaged.
- Verify front panel is securely attached on both sides of truck before operating vehicle.

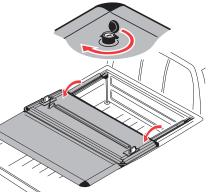
## **OPEN POSITION**

• Tonneau must be folded to cab position and secure with BOTH buckles.

## AT ALL TIMES

- Tether hooks must be attached to side rails at all times.
- Do not operate vehicle with objects on top of cover.





# **Cab Panel Operation**

To access the storage at the front of your truck bed:

- Turn the locking knob on the driver's side of the truck clockwise 1/4 turn (90 degrees) with one hand and lift using the lift assist handle with your other hand.
- Always make sure that your key is removed and the lock cylinder cover is closed when folding the cover.
- Lay the front panel carefully back on the other panels of the tonneau cover to prevent denting the tail panel.
- To lock/unlock the front panel lock, lift the lock cover, insert the key and rotate 1/4 turn.

### DO NOT ATTEMPT TO DRIVE WITH THE FRONT PANEL OPEN!

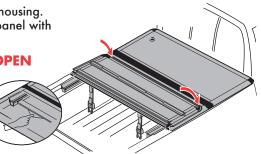
# **Tail Panel Operation**

To raise the tailgate panel:

- Open the tailgate and reach under the panel for the cable at the middle of the panel housing.
- Pull down on either cable to release both rear latches with one hand while lifting the panel with the other hand.

DO NOT ATTEMPT TO DRIVE WITH THE TAIL PANEL IN THE PARTIALLY OPEN

**POSITION!** Tonneau must be folded to cab position and secured with BOTH buckles.



# **Additional Important Operating Tips**

Tonneau cover MUST be free of foreign material including snow and ice before opening panels.

Do NOT tow your vehicle from the rear with the tonneau on your truck.

### FAILURE TO FOLLOW THESE CAUTIONS MAY RESULT IN SEVERE DAMAGE AND WILL VOID YOUR WARRANTY!

Remove any snow or foreign matter before folding cover.

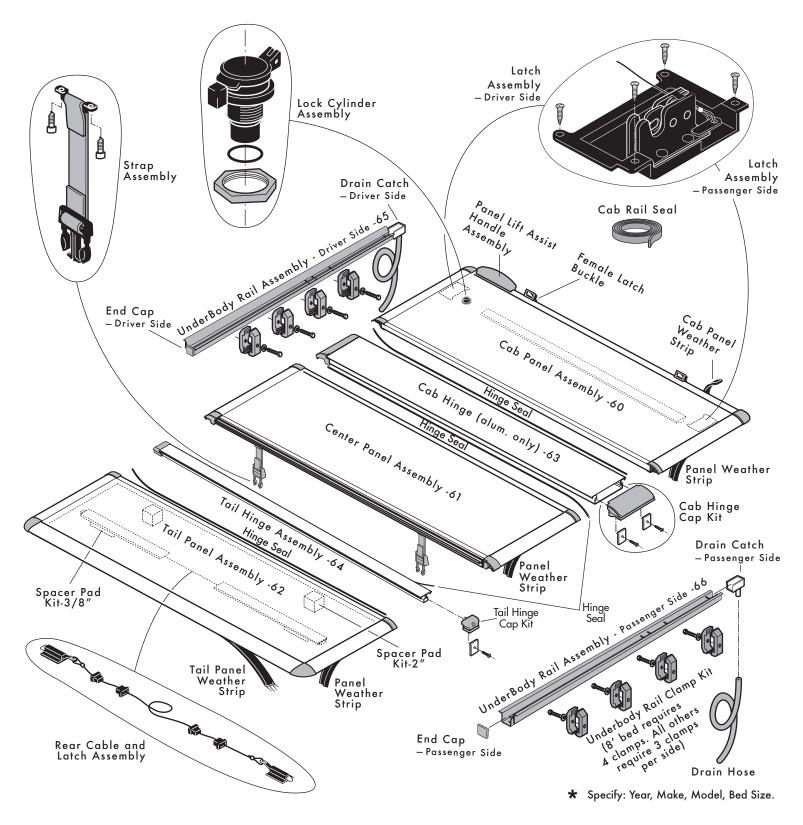


Do NOT tow your vehicle from the rear with this cover on your truck.





NOTE: To order replacement parts it's best to contact our Customer Service Department for assistance to ensure getting the correct part for your vehicle application. When ordering, please provide the 5-digit product number as referenced on your sales receipt or product identification sticker on your tonno cover (example: 62790). Customer Service: 800-877-2588



extang Corporation, 5400 S. State Road, Ann Arbor, MI 48108, 734 677-0444, Fax: 734 677-8409



## **READ CAREFULLY - KEEP IN A SAFE PLACE**

PLEASE ATTACH AND SAVE YOUR SALES RECEIPT. ACTIVATE YOUR WARRANTY ONLINE AT EXTANG.COM.

# EXTANG LIMITED WARRANTY



# FOLDING HARD LID TONNEAU

#### **WARRANTY DURATION:**

Extang offers three years of coverage from the date of purchase. Warranty is limited to original purchaser of truck bed cover and is non transferable.

#### WARRANTY CONDITIONS:

This warranty is against defective materials or workmanship. The warranty is void if the product has been damaged by accident, unreasonable use, neglect, improper service/installation/removal, modifications, normal wear and tear or other causes not arising out of defective materials or workmanship. Consequential and incidental damages are not covered under this warranty.

#### WARRANTY EXCLUSION:

- Warranty is void if defect in materials and workmanship is not reported in writing within 30 days of discovering a defect.
- Warranty does not cover the cost of shipping, including the cost of returning the product for warranty service or inspection.
- Warranty does not cover scratches and dents to bed cover. Warranty further excludes damage to bed cover as a result
- of placing, storing, or hauling objects on top of bed cover.
- Warranty will be void if shipping damage is not reported in writing within 3 business days of purchase.

#### THE FOLLOWING CONDITIONS WILL ALSO VOID THE WARRANTY:

OVERLOADING OF CARGO – Cargo should not touch the tonneau at any point. Protrusions in the tarp will stress the fabric. Cargo may shift while traveling and cause it to push against the fabric or panels and damage it.

DRIVING WITH PANELS OPEN OR IMPROPERLY SECURED – Prior to vehicle operation, clamps must be tightly secured so that clamp lips tightly grip the inner bedside metal surface. OPEN POSITION: Tonneau must be completely folded and secured with BOTH buckles. CLOSED POSITION: Tonneau must be completely flat and secured at all 4 clamps.

Top of tonneau MUST be free of foreign material including snow and ice before opening panels or severe damage may result.

Do NOT tow your vehicle from the rear with any Extang tonneau cover on your truck.



#### PERFORMANCE:

Provided all warranty conditions are met Extang will either repair or replace (at Extang's option) the product or component. Extang may require the original item to be returned postage prepaid for final determination. Extang reserves the right to substitute and offer the respective warranty discount on an entire replacement system or provide other remedies than those listed in this warranty for discontinued products or other reasons. A return authorization number must be obtained from our customer service department prior to returning any product. Shipping charges will apply for any repair or replacement. This warranty gives you specific legal rights and you may also have other legal rights which vary from state to state.







The MaxSeal Tailgate Seal creates a tight seal along sides and bottom of your tailgate to keep out dust, rain and snow. Quick and easy to install: just cut, peel and stick.

# C.LIGHT 500 RECHARGEABLE TRUCK BED UTILITY LIGHT



The e-LIGHT 500 is an all-new revolutionary lighting system that fully illuminates the entire bed of your truck with ease. Universal in nature, the e-LIGHT 500 has been designed to work from any location inside the truck bed, and can be recharged on the go.

Order today, direct from our customer service department:



5400 S. STATE ROAD, ANN ARBOR, MI 48108 VOICE: 734-677-0444 or 1-800-877-2588 FAX: 734-677-8409 EMAIL: info@extang.com WEB SITE: extang.com



Item No. 0193-7.15 RRE Printed in U.S.A

Part No.0032-1212RRE Printed in U.S.A.



Lot code can be found on underside of cover.	Lot Code:	Purchase Date:	Tonno Model:



CUSTOMER SERVICE HOURS: 8:30 TO 5 EST, MONDAY - FRIDAY Experienced Customer Service staff to answer all your tonneau questions

# OVERN **A**

WE CAN HELP YOU QUICKLY AND EASILY OVER THE PHONE  SOMETHING DAMAGED? MISSING PARTS?